

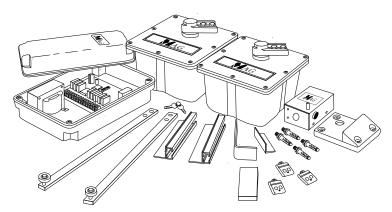
# SW200P Automatic Swing Gate System

Specification sheet

# **General Description**

MAG SW200P is an electro-mechanical complete system for automatic swing gate. It is composed primarily of an electronic panel unit that control actuator motor to open or close the gate in a swing motion.

MAG is the brand of confidence and highest standard in its class. SW200P has been carefully designed and thoroughly tested for Malaysia extreme weather condition. Its performance is continuously refined by 20 years of experience. Our stringent quality control guarantees the consistency and reliability of MAG swing gate system.



### **Application**

Residential home with single gate leaf weight not exceeding 200 kg



#### **Features**

Good quality. MAG system major components are made of top grade tough, durable and rust resistance material.

Fast and silent. The actuator is capable for 90° opening within only 8 to 10 seconds and is exceptionally quiet in operation.

Last longer. Gear box is submerged in oil bath for more protection. This design significantly improves the actuator's mechanical life span.

Secure. DC powered lock ensures that there is no unauthorized opening of the gate. The gate can only be opened with the remote control transmitter or special key (during power failure).

Safe. Fully DC operation to avoid any potential electric hazard.

Convenient. Remote control coded transmitter allow convenient operation for user in the vehicle within 30 to 50 meters from the gate.

Intelligent. Smart microprocessor is used in the control panel. Can be upgraded to support standby battery in case of power failure.

Gate leaf operation with cushioning - gate will slow down towards the end of opening or closing swing. This is to avoid the gate banging loudly into the stopper and pillar light wall at high speed.

Pillar light control

Advanced - 8 springs anti crush (8-SAC) clutch mechanism. This unique slip-clutch mechanism automatically suspends gate's movement if it encounters any obstacle such as vehicle, human and animal in its traveling path.

This is very important to protect the safety of user and avoid the motor to overload itself (longer life time for motor). Balanced force from the springs allows a more smooth and powerful gate movement.

### Patented technology

MAG actuator advanced drive mechanism and clutch system is patented in UK (GB2153004) and Malaysia (MY100065A). MAG is the first and original system in the world that has this patented technology.

# Ordering information

Ordering code:

SW200P1	Cost optimized.
SW200P2	Standard - higher grade
	components for premium quality.
SW200P3	Upgrade - support two backup
	batteries.

System package consist of the following:

2 pcs	MAG swing gate actuator
1 set	Lock solenoid lock & stopper
2 pcs	Key for manual release
2 set	Actuator arm & bracket
1 set	Control panel w/ transformer
1 pcs	ABS weather resistant plastic casing
1 set	Remote control w/ 3 transmitter

### **Technical specification**

#### **Actuator**

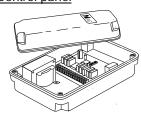


A rotary drive unit complete with DC motor, speed reducer and electro-mechanical clutch system housed in a waterproof rust resistance cast alloy casing. Actuator drives the gate leaf to move.

UK and Malaysia patented technology.

12-24 V DC
25 watt per actuator
0 to 60 kg
360 °
200 kg
4700 RPM
2.2 RPM
8 - 10 sec for 90°
240 mm x 240 mm x 140 mm

#### Control panel



Consists of an advanced microprocessor based PCB, and transformer housed in weather resistant casing. Controls operation of the whole swing auto gate system.

#### Functions:

•	Dual speed gate control
•	Gate leaf opening and closing with cushioning
•	Automatic pillar light control
•	Single or two gate leaf open; selectable from remote control transmitter or in house push button
•	Adjustable opening/closing angle. Gate can be stopped immediately and resume motion at any angle.
•	LED indication when gate is opened (only for SW200P2)
•	Backup battery support (only for SW200P3) last for about 2 hrs.

Power supply input: AC 230 V. Available DC 12V and 24V output for actuator. Integrated power surge arrestor to protect against lightning strike.

Casing is made from weather proof ABS plastic.

Casing dimension: 320mm x 250mm x 150mm

#### Remote control & transmitter



Consist of a receiver and transmitters. Allows gate operation to be controlled remotely within the specified range.

Range	Effective 30m. Max 50m.
Transmitter dimension	35mm x 52mm x 12mm
Receiver dimension	95mm x 28mm x 95mm

Modulated RF transmission. Transmission coding (6561 combinations) is set by 8x3 DIP switches in the receiver and transmitter - easily accessible and changed by owner. Coding on both sides must be the same for it to work.

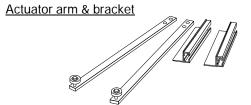
Receiver is installed inside the ABS casing together with control panel. Transmitter uses a single 12V small size alkaline battery - normal usage should last 6 months. First button for full open and second button for half open.



### Solenoid lock

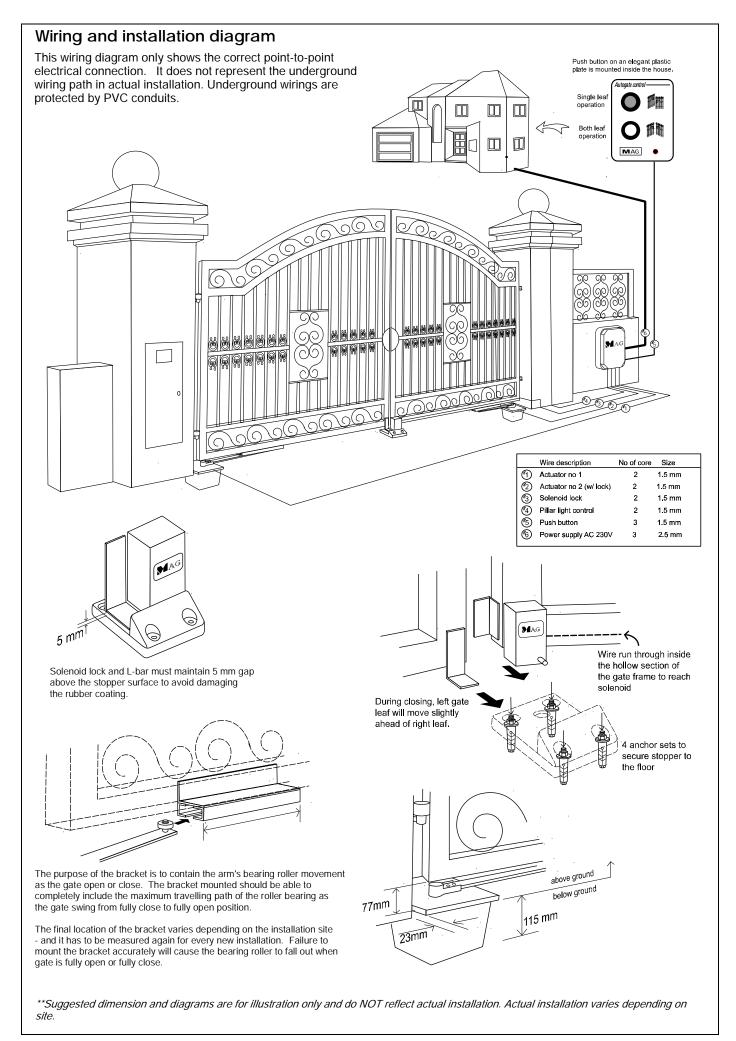
Consist of a solenoid lock, stopper, keys, L-bar, angle bar and 4 set anchors. It automatically locks the gate when it is closed.

Rated voltage	12 V DC
Locking stopper	Solid mild steel coated with hard PVC
Manual override	Key operated cam-lock to enable manual operation in the event of power failure
Solenoid lock dimension	140mm x 80mm x 70mm



Consist of two arms and two brackets. These are the supporting component that connects the gate to the actuator output shaft. Both are made from good material: Nickel-Chrome plated mild steel.

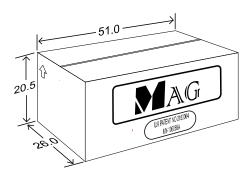
Arm's dimension: 485mm x 25mm x 125mm



## Packaging information

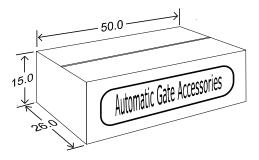
Single complete system of SW200P (with any possible optional items) can be packed into the following two boxes for shipment.

Approximate total weight = 20.5 kg



Two actuators, arms and brackets

Approximate total weight = 8.5 kg




Control panel, solenoid lock, L-bar, angle bar, keys, remote control receiver & transmitter and any other optional accessories.


# Optional accessories



Extra remote control transmitter for family member



Push button panel plate for auto gate control. Its simple and elegant design made it looks good on the wall of any color.



© COPYRIGHT 1 Feb 2005. All diagrams are for illustration only and does not necessary reflect the actual <u>exact</u> assembly/installation. This documentation served as a reference only. It is subject to change without further notice. All the diagrams and information in this documentation may not be duplicated or modified in any form without the written approval from MAG®.